## National Survey of Student Engagement (NSSE) Slippery Rock University

2022

## Student Engagement

- The National Survey of Student Engagement (NSSE) asks students at hundreds of colleges and universities to reflect on the time they devote to various learning activities
- NSSE collects information from first-year and senior students about their experiences in and outside of the classroom through survey
- This survey is used to measure the extent to which students engage in effective practices for overall development

# Why use a survey to measure engagement?

- Results from NSSE can provide prospective students with insights into how they might learn and develop at a given college
- Focuses on students' practices involving learning and personal development
- Brings knowledge to the university about what to improve on
- Shows comparative results against opposing universities

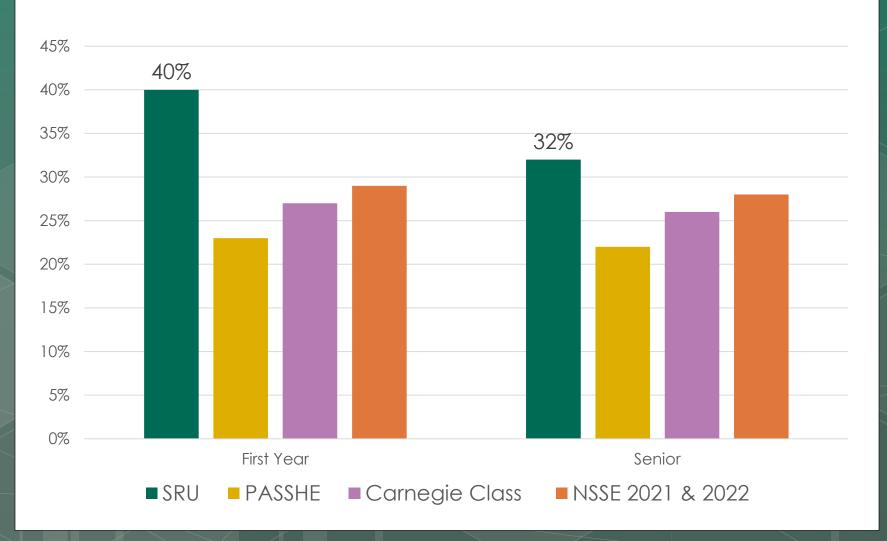
## NSSE Project Overview

- More than 1600 bachelor's-granting colleges/universities have been used for measurements
- Approximately 1.1 million first-year/senior students from 469 institutions were invited to participate in NSSE 2022
  - 460 in the US, 5 in Canada, and 4 in other countries
    - Of this population, 252,336 students responded to the survey

## Selected Comparison Groups

- Group 1: PASSHE
  - NSSE 2021 and 2022 institutions in same geographic region and sector
    (PA State System universities participating in NSSE)
- Group 2: Carnegie Class
  - NSSE 2021 and 2022 institutions sharing institution's 2020 Basic Carnegie Classification
  - "Master's L: Master's Colleges and Universities (larger programs)"
- Group 3: Mid-east Universities
  - NSSE 2021 & 2022
  - All other NSSE 2021 and 2022 U.S. institutions.

### 2022 Response Rates



### Description of SRU NSSE Results

Engagement Indicators

High-Impact Practices (HIP)

Multi-Year Report

### NSSE Engagement Indicators

- Higher-Order Learning
- Reflective & Integrative Learning
- Learning Strategies
- Quantitative Reasoning
- Collaborative Learning
- Discussions with Diverse Others
- Student-Faculty Interaction
- Effective Teaching Practices
- Quality of Interactions
- Supportive Environment

Academic Challenge

Learning with Peers

Experiences with Faculty

Campus Environment

### Engagement score scale

- Engagement Indicators are summary measures based on sets of NSSE questions examining key dimensions of student engagement.
- Use the following key:
- **Your students' average** was significantly higher (p < .05) with an effect size at least .3 in magnitude.
- $\triangle$ Your students' average was significantly higher (p < .05) with an effect size less than .3 in magnitude.
- **--** No significant difference.
- **V** Your students' average was significantly lower (p < .05) with an effect size less than .3 in magnitude.
- **Your students' average** was significantly lower (p < .05) with an effect size at least .3 in magnitude.

# 2022 SRU scores vs. comparison groups (First-year)

rst-Year Students		Your first-year students compared with	Your first-year students compared with	Your first-year students compared with
Theme	Engagement Indicator	PASSHE	Carnegie Class	NSSE 2021 & 2022
Academic Challenge	Higher-Order Learning			
	Reflective & Integrative Learning			
	Learning Strategies			
	Quantitative Reasoning			
Learning with Peers	Collaborative Learning			
	Discussions with Diverse Others			
Experiences with Faculty	Student-Faculty Interaction			
	Effective Teaching Practices			
Campus Environment	Quality of Interactions			
	Supportive Environment			

## 2022 SRU scores vs. Comparison groups (Seniors)

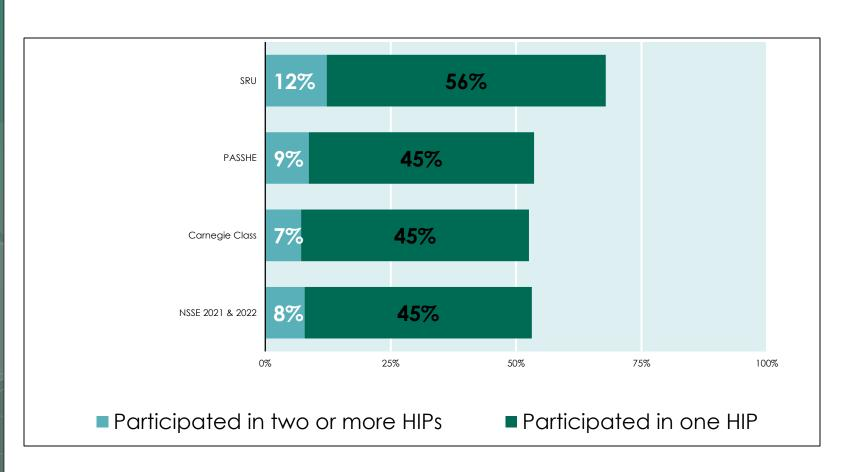
eniors		Your seniors compared with	Your seniors compared with	Your seniors compared with
Theme	Engagement Indicator	PASSHE	Carnegie Class	NSSE 2021 & 2022
Academic Challenge	Higher-Order Learning			
	Reflective & Integrative Learning			
	Learning Strategies			
	Quantitative Reasoning			
Learning with Peers	Collaborative Learning			
	Discussions with Diverse Others			
Experiences with Faculty	Student-Faculty Interaction			
	Effective Teaching Practices			
Campus Environment	Quality of Interactions			
	Supportive Environment			

## High-Impact Practices (HIP)

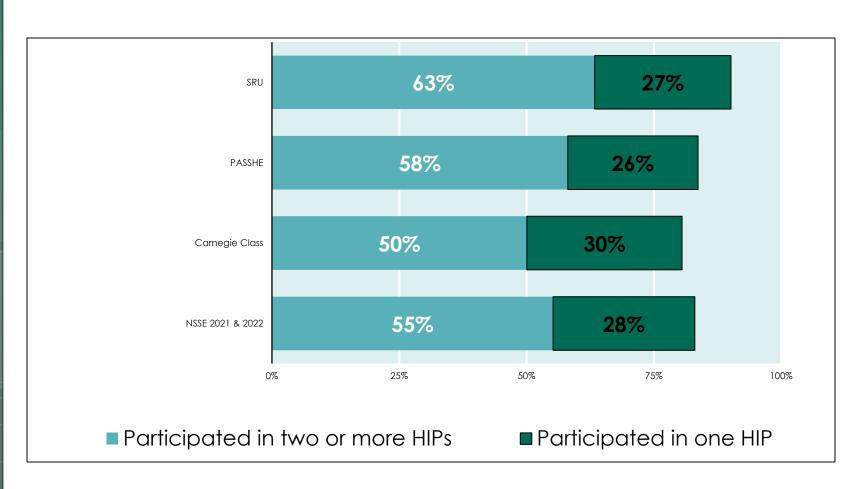
#### Participation involving:

- Service-Learning
  - Courses that included a community-based project
- Learning Community
  - Formal program where groups of students take two or more classes together
- Research with Faculty
  - Work with a faculty member on a research project
- Internship or Field Experience
  - Internship, co-op, field experience, student teaching, or clinical placement
- Study Abroad
- Culminating Senior Experience
  - Capstone course, senior project or thesis, portfolio, recital, comprehensive exam, etc.

## High-Impact Practices (HIP) 2022 First-Year



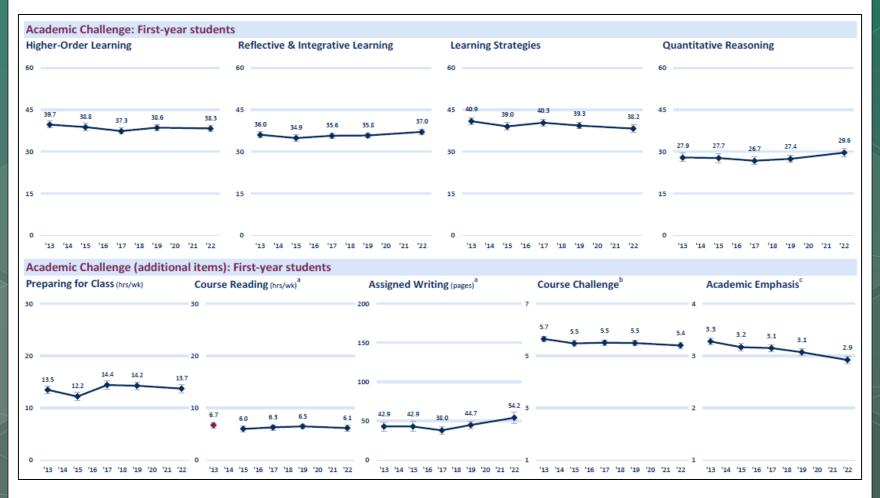
## High-Impact Practices (HIP) 2022 Seniors



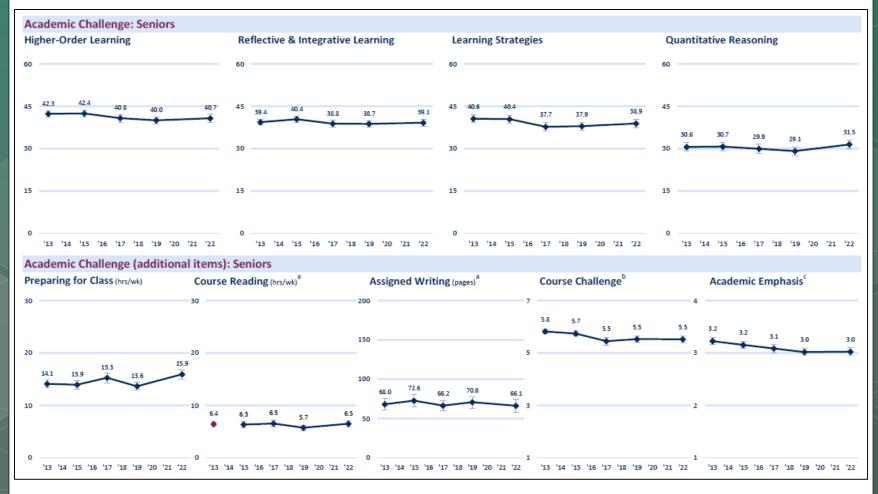
## Multi-Year Report

- Presents year-to-year results of key academic challenge items
- These results are used to illustrate patterns of change or stability

## Multi-Year Report First-Year



## Multi-Year Report Seniors



## Strengths

- Participation in high-impact practices is higher among FY and SR students than all comparison groups
- SRU students participate in service-learning at a rate at least 15 percentage points higher than comparison groups
- SRU seniors participated in more learning communities and in more culminating senior experiences than comparison groups

## Areas of Improvement for First-Year Students

- SRU is not included among the top 50% of NSSE institutions for:
  - Student-faculty interaction
  - Effective teaching practices
  - Quality of interactions
- Academic emphasis has been trending down over the past nine years

## Areas of Improvement for Senior Students

- SRU is not included in the top 50% of NSSE institutions for:
  - Learning strategies
  - Discussions with diverse others
  - Quality of interactions
- Academic emphasis has been trending down over the past nine years



#### Questions?

Office of Analytics and Decision Support

724.738.2099

www.sru.edu/offices/analyticsand-decision-support/